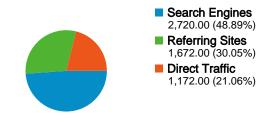





Map Overlay

## **Traffic Sources Overview**



Content Overview		
Pages	Pageviews	% Pageviews
/neos/	6,382	17.74%
/neos/solvers/index.html	5,388	14.97%
/neos/admin.html	2,113	5.87%
/neos/solvers/milp:MINTO/AMP	1,717	4.77%
/neos/solvers/nco:MINOS/AMP	794	2.21%





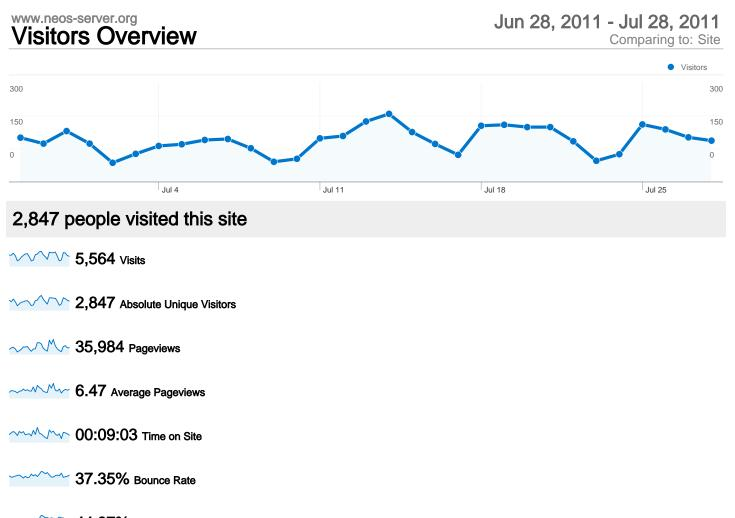
# Search Engines 2,720.00 (48.89%) Referring Sites 1,672.00 (30.05%) Direct Traffic 1,172.00 (21.06%)

## Content Overview

Pages	Pageviews	% Pageviews
/neos/	6,382	17.74%
/neos/solvers/index.html	5,388	14.97%
/neos/admin.html	2,113	5.87%
/neos/solvers/milp:MINTO/AMP	1,717	4.77%
/neos/solvers/nco:MINOS/AMP	794	2.21%



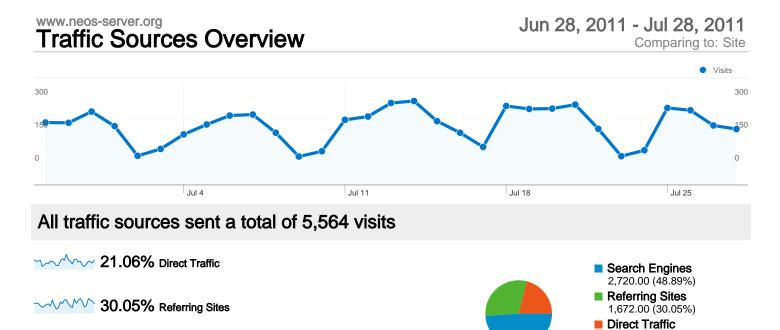




**44.97%** New Visits

# **Technical Profile**

Browser	Visits	% visits	Connection Speed	Visits	% visit
Firefox	2,272	40.83%	Unknown	5,564	100.00%
Internet Explorer	1,322	23.76%			
Chrome	1,301	23.38%			
Safari	492	8.84%			
Opera	124	2.23%			

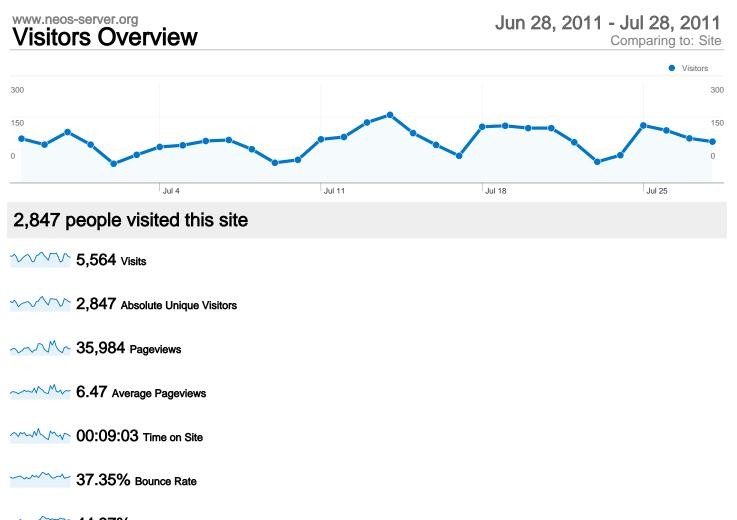


48.89% Search Engines

## **Top Traffic Sources**

Sources	Visits	% visits	Keywords	Visits	% visits
google (organic)	2,615	47.00%	neos	791	29.08%
(direct) ((none))	1,172	21.06%	neos server	578	21.25%
neos-guide.org (referral)	300	5.39%	neos optimization	184	6.76%
www-neos.mcs.anl.gov	277	4.98%	neos solver	180	6.62%
neos.mcs.anl.gov (referral)	211	3.79%	neos server for optimization	133	4.89%

1,172.00 (21.06%)



**44.97%** New Visits

# **Technical Profile**

Browser	Visits	% visits	Connection Speed	Visits	% visits
Firefox	2,272	40.83%	Unknown	5,564	100.00%
Internet Explorer	1,322	23.76%			
Chrome	1,301	23.38%			
Safari	492	8.84%			
Opera	124	2.23%			

### 

**18,388** Unique Views

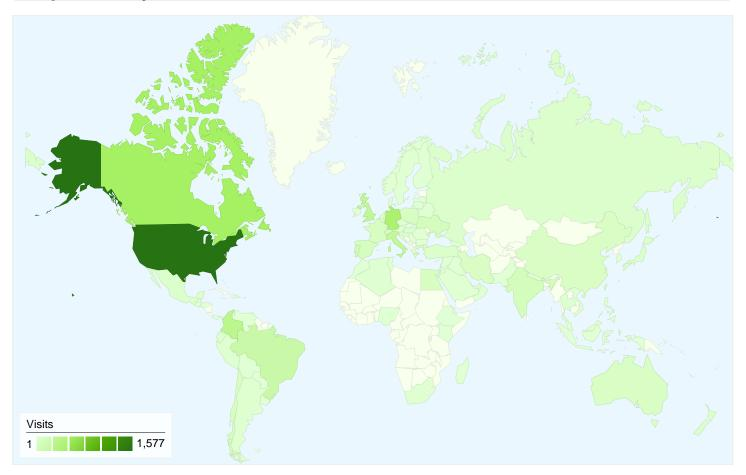
37.35% Bounce Rate

# **Top Content**

Pages	Pageviews	% Pageviews
/neos/	6,382	17.74%
/neos/solvers/index.html	5,388	14.97%
/neos/admin.html	2,113	5.87%
/neos/solvers/milp:MINTO/AMPL.html	1,717	4.77%
/neos/solvers/nco:MINOS/AMPL.html	794	2.21%

# www.neos-server.org

## Jun 28, 2011 - Jul 28, 2011 Comparing to: Site



# 5,564 visits came from 91 countries/territories

## Site Usage

Initial States         Site	Sile Usage								
Initial of the states         Initial of the states	<b>5,564</b> % of Site Total:	<b>6.47</b> Site Avg:	<b>00:09:03</b> Site Avg:		<b>45.04%</b> Site Avg:	<b>37.35</b> Site Avg:	<b>37.35%</b> Site Avg:		
Canada       525       8.30       00:10:58       20.95%       2         Germany       472       4.71       00:06:27       51.06%       4         Colombia       324       14.63       00:23:22       32.41%       4         United Kingdom       288       8.96       00:18:12       29.86%       4         Italy       265       5.39       00:07:21       41.13%       4       4         Portugal       134       13.93       00:23:18       19.40%       4       4	Country/Territory		Visits	Pages/Visit	Avg. Time on Site	% New Visits	Bounce Rate		
Germany       472       4.71       00:06:27       51.06%       4.71         Colombia       324       14.63       00:23:22       32.41%       4.71         United Kingdom       6       6       6       6       6       6         Italy       6       6       6       6       6       6       6       6         Portugal       1344       13.93       00:23:28       19.40%       6	United States		1,577	5.07	00:07:10	44.96%	37.86%		
Colombia       324       14.63       00:23:22       32.41%       32.41%         United Kingdom       288       8.96       00:18:12       29.86%       32.41%         Italy       265       5.39       00:07:21       41.13%       33.41%         Brazil       210       7.61       00:10:33       34.76%       34.76%       34.76%	Canada		525	8.30	00:10:58	20.95%	27.43%		
United Kingdom       288       8.96       00:18:12       29.86%       2         Italy       265       5.39       00:07:21       41.13%       3         Brazil       210       7.61       00:10:33       34.76%       3         Portugal       134       13.93       00:23:18       19.40%       3	Germany		472	4.71	00:06:27	51.06%	47.88%		
Italy         265         5.39         00:07:21         41.13%         33           Brazil         210         7.61         00:10:33         34.76%         33           Portugal         134         13.93         00:23:18         19.40%         33	Colombia		324	14.63	00:23:22	32.41%	13.89%		
Brazil         210         7.61         00:10:33         34.76%         210           Portugal         134         13.93         00:23:18         19.40%         10.40%	United Kingdom		288	8.96	00:18:12	29.86%	29.17%		
Portugal 134 13.93 00:23:18 19.40%	Italy		265	5.39	00:07:21	41.13%	33.58%		
	Brazil		210	7.61	00:10:33	34.76%	23.81%		
	Portugal		134	13.93	00:23:18	19.40%	15.67%		
India <b>115</b> 3.13 00:03:17 74.78%	India		115	3.13	00:03:17	74.78%	49.57%		

Ukraine	100	1.56	00:00:49	78.00%	95.00%
					1 - 10 of 91

### 

**18,388** Unique Views

37.35% Bounce Rate

# **Top Content**

Pages	Pageviews	% Pageviews
/neos/	6,382	17.74%
/neos/solvers/index.html	5,388	14.97%
/neos/admin.html	2,113	5.87%
/neos/solvers/milp:MINTO/AMPL.html	1,717	4.77%
/neos/solvers/nco:MINOS/AMPL.html	794	2.21%

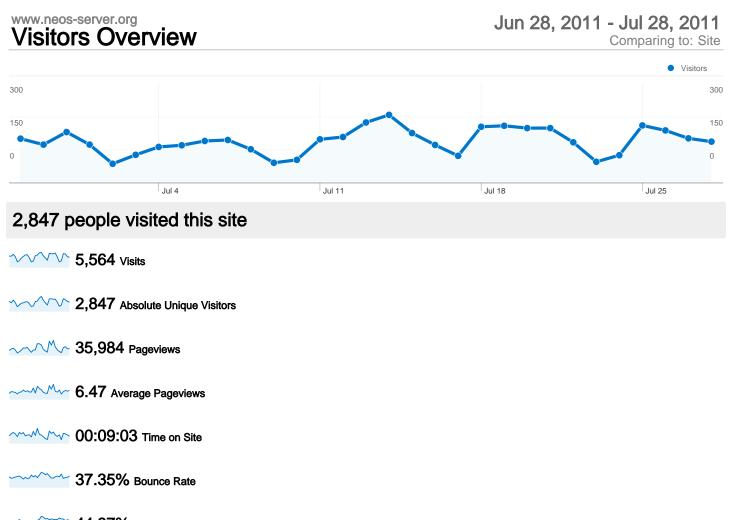


48.89% Search Engines

## **Top Traffic Sources**

Sources	Visits	% visits	Keywords	Visits	% visits
google (organic)	2,615	47.00%	neos	791	29.08%
(direct) ((none))	1,172	21.06%	neos server	578	21.25%
neos-guide.org (referral)	300	5.39%	neos optimization	184	6.76%
www-neos.mcs.anl.gov	277	4.98%	neos solver	180	6.62%
neos.mcs.anl.gov (referral)	211	3.79%	neos server for optimization	133	4.89%

1,172.00 (21.06%)



**44.97%** New Visits

# **Technical Profile**

Browser	Visits	% visits	Connection Speed	Visits	% visits
Firefox	2,272	40.83%	Unknown	5,564	100.00%
Internet Explorer	1,322	23.76%			
Chrome	1,301	23.38%			
Safari	492	8.84%			
Opera	124	2.23%			