

Site Usage

4,285 Visits

Previous: 4,625 (-7.35%)

11,132 Pageviews

Previous: 13,033 (-14.59%)

2.60 Pages/Visit

Previous: 2.82 (-7.81%)



Previous: 61.56% (2.63%)

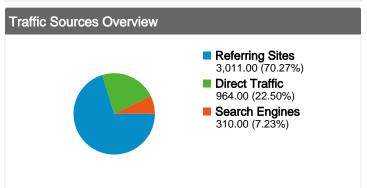
00:01:48 Avg. Time on Site

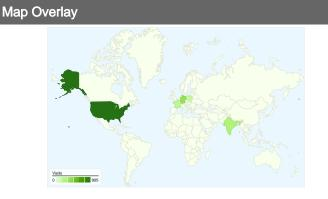
Previous: 00:01:52 (-3.14%)

76.66% % New Visits

Previous: 79.05% (-3.02%)







Content Overview					
Pages	Pageviews	% Pageviews			
/NEOS/index.php/NEOS_Wiki					
Dec 27, 2011 - Jan 26, 2012	3,791	34.05%			
Nov 26, 2011 - Dec 26, 2011	4,383	33.63%			
% Change	-13.51%	1.26%			
/NEOS/index.php/Optimization_Soft	ware_Guide				
Dec 27, 2011 - Jan 26, 2012	676	6.07%			
Nov 26, 2011 - Dec 26, 2011	862	6.61%			
% Change	-21.58%	-8.19%			
/NEOS/index.php/Optimization_Tree					
Dec 27, 2011 - Jan 26, 2012	569	5.11%			
Nov 26, 2011 - Dec 26, 2011	634	4.86%			
% Change	-10.25%	5.07%			
/NEOS/index.php/Linear_Programm	ing_FAQ				
Dec 27, 2011 - Jan 26, 2012	466	4.19%			
Nov 26, 2011 - Dec 26, 2011	495	3.80%			
% Change	-5.86%	10.22%			
/NEOS/index.php/Nonlinear_Programming_FAQ					
Dec 27, 2011 - Jan 26, 2012	396	3.56%			
Nov 26, 2011 - Dec 26, 2011	272	2.09%			
% Change	45.59%	70.45%			



3,484 people visited this site

4,285 Visits

Previous: 4,625 (-7.35%)

3,484 Absolute Unique Visitors

Previous: 3,891 (-10.46%)

~~~~ 11,132 Pageviews

Previous: 13,033 (-14.59%)

🚣 2.60 Average Pageviews

Previous: 2.82 (-7.81%)

00:01:48 Time on Site

Previous: 00:01:52 (-3.14%)

**63.17%** Bounce Rate

Previous: 61.56% (2.63%)

76.66% New Visits

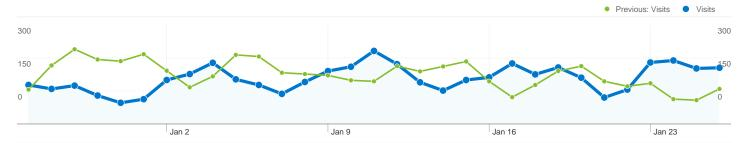
Previous: 79.05% (-3.02%)

### **Technical Profile**

| Browser                     | Visits  | % visits |
|-----------------------------|---------|----------|
| Firefox                     |         |          |
| Dec 27, 2011 - Jan 26, 2012 | 1,742   | 40.65%   |
| Nov 26, 2011 - Dec 26, 2011 | 1,747   | 37.77%   |
| % Change                    | -0.29%  | 7.63%    |
| Chrome                      |         |          |
| Dec 27, 2011 - Jan 26, 2012 | 1,173   | 27.37%   |
| Nov 26, 2011 - Dec 26, 2011 | 1,427   | 30.85%   |
| % Change                    | -17.80% | -11.28%  |

| Internet Explorer           |        |        |
|-----------------------------|--------|--------|
| Dec 27, 2011 - Jan 26, 2012 | 886    | 20.68% |
| Nov 26, 2011 - Dec 26, 2011 | 976    | 21.10% |
| % Change                    | -9.22% | -2.02% |
| Safari                      |        |        |
| Dec 27, 2011 - Jan 26, 2012 | 257    | 6.00%  |
| Nov 26, 2011 - Dec 26, 2011 | 259    | 5.60%  |
| % Change                    | -0.77% | 7.10%  |
| Opera                       |        |        |
| Dec 27, 2011 - Jan 26, 2012 | 164    | 3.83%  |
| Nov 26, 2011 - Dec 26, 2011 | 160    | 3.46%  |
| % Change                    | 2.50%  | 10.63% |

Comparing to: Nov 26, 2011 - Dec 26, 2011



### All traffic sources sent a total of 4,285 visits



22.50% Direct Traffic

Previous: 19.63% (14.59%)



~~~~~~ 70.27% Referring Sites

Previous: 71.05% (-1.10%)



23% Search Engines

Previous: 9.32% (-22.37%)

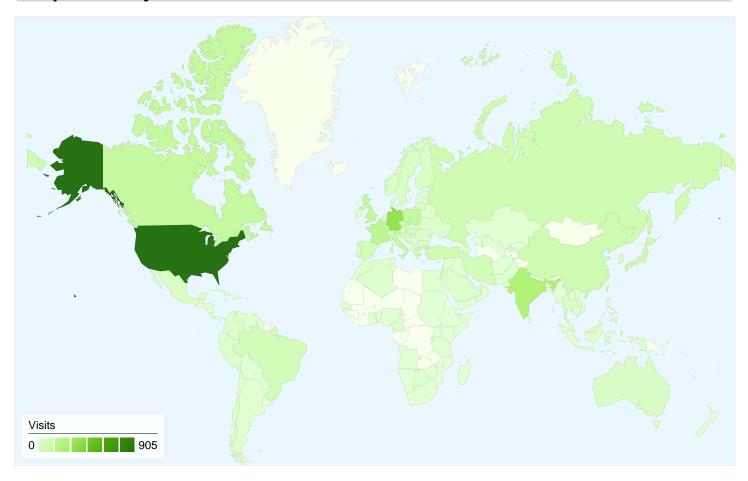
Referring Sites 3,011.00 (70.27%) Direct Traffic 964.00 (22.50%) Search Engines 310.00 (7.23%)

Top Traffic Sources

| Sources | Visits | % visits |
|------------------------------------|---------|----------|
| (direct) ((none)) | | |
| Dec 27, 2011 - Jan 26, 2012 | 964 | 22.50% |
| Nov 26, 2011 - Dec 26, 2011 | 908 | 19.63% |
| % Change | 6.17% | 14.59% |
| en.wikipedia.org (referral) | | |
| Dec 27, 2011 - Jan 26, 2012 | 387 | 9.03% |
| Nov 26, 2011 - Dec 26, 2011 | 369 | 7.98% |
| % Change | 4.88% | 13.20% |
| google (organic) | | |
| Dec 27, 2011 - Jan 26, 2012 | 303 | 7.07% |
| Nov 26, 2011 - Dec 26, 2011 | 414 | 8.95% |
| % Change | -26.81% | -21.00% |
| lpsolve.sourceforge.net (referral) | | |
| Dec 27, 2011 - Jan 26, 2012 | 232 | 5.41% |
| Nov 26, 2011 - Dec 26, 2011 | 245 | 5.30% |
| % Change | -5.31% | 2.21% |
| neos-server.org (referral) | | |

| Keywords | Visits | % visits |
|-----------------------------|---------|----------|
| (not provided) | | |
| Dec 27, 2011 - Jan 26, 2012 | 41 | 13.23% |
| Nov 26, 2011 - Dec 26, 2011 | 54 | 12.53% |
| % Change | -24.07% | 5.56% |
| optimization software | | |
| Dec 27, 2011 - Jan 26, 2012 | 33 | 10.65% |
| Nov 26, 2011 - Dec 26, 2011 | 25 | 5.80% |
| % Change | 32.00% | 83.52% |
| neos guide | | |
| Dec 27, 2011 - Jan 26, 2012 | 13 | 4.19% |
| Nov 26, 2011 - Dec 26, 2011 | 3 | 0.70% |
| % Change | 333.33% | 502.47% |
| neos optimization | | |
| Dec 27, 2011 - Jan 26, 2012 | 13 | 4.19% |
| Nov 26, 2011 - Dec 26, 2011 | 4 | 0.93% |
| % Change | 225.00% | 351.85% |
| neos wiki | | |

| Dec 27, 2011 - Jan 26, 2012 | 171 | 3.99% | Dec 27, 2011 - Jan 26, 2012 | 10 | 3.23% |
|-----------------------------|---------|---------|-----------------------------|---------|---------|
| Nov 26, 2011 - Dec 26, 2011 | 226 | 4.89% | Nov 26, 2011 - Dec 26, 2011 | 20 | 4.64% |
| % Change | -24.34% | -18.33% | % Change | -50.00% | -30.48% |

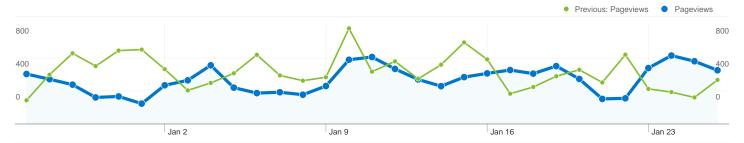


4,285 visits came from 137 countries/territories

| Site Usage | | | | | | |
|--|---|-------------------------|-------------|--|------------------------------|-------------|
| Visits
4,285
Previous:
4,625 (-7.35%) | Pages/Visit
2.60
Previous:
2.82 (-7.81%) | 00:01: Previous: | - | % New Visits
76.69%
Previous:
79.14% (-3.09%) | 63.17 Previous 61.56% | % |
| Country/Territory | | Visits | Pages/Visit | Avg. Time on Site | % New Visits | Bounce Rate |
| United States | | | | | | |
| December 27, 2011 - Ja | anuary 26, 2012 | 905 | 2.67 | 00:01:32 | 82.54% | 60.55% |
| November 26, 2011 - D | ecember 26, 2011 | 969 | 3.01 | 00:01:41 | 77.30% | 57.59% |
| % Change | | -6.60% | -11.23% | -9.64% | 6.79% | 5.15% |
| Germany | | | | | | |
| December 27, 2011 - Ja | anuary 26, 2012 | 358 | 2.60 | 00:01:51 | 68.16% | 61.73% |
| November 26, 2011 - D | ecember 26, 2011 | 341 | 2.30 | 00:01:45 | 74.49% | 60.12% |
| % Change | | 4.99% | 13.26% | 6.06% | -8.50% | 2.69% |
| India | | | | | | |
| December 27, 2011 - Ja | anuary 26, 2012 | 243 | 2.35 | 00:02:01 | 86.83% | 65.02% |

| November 26, 2011 - December 26, 2011 | 241 | 1.90 | 00:01:01 | 95.02% | 73.03% |
|---------------------------------------|---------|---------|----------|----------|---------------|
| % Change | 0.83% | 23.43% | 98.40% | -8.62% | -10.97% |
| France | | | | | |
| December 27, 2011 - January 26, 2012 | 170 | 2.29 | 00:01:26 | 85.29% | 67.65% |
| November 26, 2011 - December 26, 2011 | 120 | 3.88 | 00:02:43 | 86.67% | 65.00% |
| % Change | 41.67% | -40.80% | -47.24% | -1.58% | 4.07% |
| Poland | | | | | |
| December 27, 2011 - January 26, 2012 | 145 | 1.64 | 00:01:06 | 46.90% | 81.38% |
| November 26, 2011 - December 26, 2011 | 129 | 1.91 | 00:00:55 | 44.96% | 68.99% |
| % Change | 12.40% | -13.93% | 21.76% | 4.30% | 17.95% |
| Canada | | | | ' | |
| December 27, 2011 - January 26, 2012 | 140 | 2.63 | 00:01:19 | 91.43% | 58.57% |
| November 26, 2011 - December 26, 2011 | 174 | 2.83 | 00:01:54 | 64.94% | 59.20% |
| % Change | -19.54% | -7.23% | -31.25% | 40.78% | -1.05% |
| United Kingdom | | | | <u> </u> | |
| December 27, 2011 - January 26, 2012 | 135 | 3.18 | 00:03:14 | 69.63% | 53.33% |
| November 26, 2011 - December 26, 2011 | 181 | 5.19 | 00:03:16 | 81.77% | 58.56% |
| % Change | -25.41% | -38.81% | -1.06% | -14.84% | -8.93% |
| Italy | | | | ' | |
| December 27, 2011 - January 26, 2012 | 124 | 2.84 | 00:01:55 | 81.45% | 65.32% |
| November 26, 2011 - December 26, 2011 | 90 | 2.71 | 00:02:00 | 88.89% | 60.00% |
| % Change | 37.78% | 4.71% | -3.91% | -8.37% | 8.87% |
| Czech Republic | | | | ' | |
| December 27, 2011 - January 26, 2012 | 119 | 1.67 | 00:01:14 | 34.45% | 79.83% |
| November 26, 2011 - December 26, 2011 | 38 | 2.11 | 00:00:43 | 65.79% | 71.05% |
| % Change | 213.16% | -20.57% | 72.83% | -47.63% | 12.36% |
| Japan | | | | | |
| December 27, 2011 - January 26, 2012 | 95 | 2.64 | 00:01:20 | 82.11% | 60.00% |
| November 26, 2011 - December 26, 2011 | 124 | 3.66 | 00:02:10 | 76.61% | 59.68% |
| % Change | -23.39% | -27.84% | -38.96% | 7.17% | 0.54% |
| | | | | | 1 - 10 of 137 |

Comparing to: Nov 26, 2011 - Dec 26, 2011



Pages on this site were viewed a total of 11,132 times

11,132 Pageviews

Previous: 13,033 (-14.59%)

8,656 Unique Views

Previous: 9,622 (-10.04%)

63.17% Bounce Rate

Previous: 61.56% (2.63%)

Top Content

| Pages | Pageviews | % Pageviews |
|---|-----------|-------------|
| /NEOS/index.php/NEOS_Wiki | | |
| Dec 27, 2011 - Jan 26, 2012 | 3,791 | 34.05% |
| Nov 26, 2011 - Dec 26, 2011 | 4,383 | 33.63% |
| % Change | -13.51% | 1.26% |
| /NEOS/index.php/Optimization_Software_Guide | | |
| Dec 27, 2011 - Jan 26, 2012 | 676 | 6.07% |
| Nov 26, 2011 - Dec 26, 2011 | 862 | 6.61% |
| % Change | -21.58% | -8.19% |
| /NEOS/index.php/Optimization_Tree | | |
| Dec 27, 2011 - Jan 26, 2012 | 569 | 5.11% |
| Nov 26, 2011 - Dec 26, 2011 | 634 | 4.86% |
| % Change | -10.25% | 5.07% |
| /NEOS/index.php/Linear_Programming_FAQ | | |
| Dec 27, 2011 - Jan 26, 2012 | 466 | 4.19% |
| Nov 26, 2011 - Dec 26, 2011 | 495 | 3.80% |
| % Change | -5.86% | 10.22% |
| /NEOS/index.php/Nonlinear_Programming_FAQ | | |
| | | |

| Dec 27, 2011 - Jan 26, 2012 | 396 | 3.56% |
|-----------------------------|--------|--------|
| Nov 26, 2011 - Dec 26, 2011 | 272 | 2.09% |
| % Change | 45.59% | 70.45% |