My Dashboard

May 1, 2020 - May 31, 2020 Compare to: Mar 31, 2020 - Apr 30, 2020



Visits

May 1, 2020 - May 31, 2020

16,057

% of Total: 100.00% (16,057)

Mar 31, 2020 - Apr 30, 2020

16,762

% of Total: 100.00% (16,762)

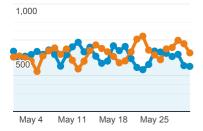


Visits and Visits

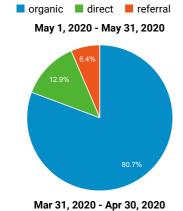
May 1, 2020 - May 31, 2020:
Sessions

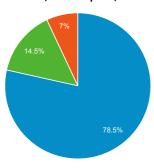
Mar 31, 2020 - Apr 30, 2020:





Visits by Traffic Type

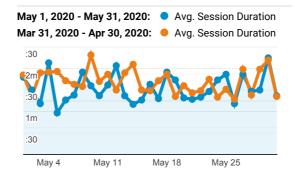




Visits and Pageviews by Mobile

N/I	۸h	ile	

Avg. Visit Duration



Visits and Avg. Visit Duration by Country / Territory

Country	Sessions	Avg. Session Duration
United States		
May 1, 2020 - May 31, 20 20	3,265	00:01:14
Mar 31, 2020 - Apr 30, 2 020	4,530	00:01:23
% Change	-27.92%	-11.60%
India		
May 1, 2020 - May 31, 20 20	2,516	00:01:20
Mar 31, 2020 - Apr 30, 2 020	2,544	00:01:43
% Change	-1.10%	-22.45%
Turkey		
May 1, 2020 - May 31, 20 20	797	00:02:32
Mar 31, 2020 - Apr 30, 2 020	404	00:01:26
% Change	97.28%	76.97%
United Kingdom		
May 1, 2020 - May 31, 20 20	639	00:01:14
Mar 31, 2020 - Apr 30, 2 020	562	00:02:07
% Change	13.70%	-41.31%
Egypt		
May 1, 2020 - May 31, 20 20	590	00:01:26
Mar 31, 2020 - Apr 30, 2 020	165	00:03:32
% Change	257.58%	-59.68%

Germany

Browser				
Browser	Pageviews			
Chrome				
May 1, 2020 - May 31, 2020	20,364			
Mar 31, 2020 - Apr 30, 2020	22,651			
% Change	-10.10%			
Safari				
May 1, 2020 - May 31, 2020	2,788			
Mar 31, 2020 - Apr 30, 2020	3,019			
% Change	-7.65%			
Firefox				
May 1, 2020 - May 31, 2020	2,401			
Mar 31, 2020 - Apr 30, 2020	2,776			
% Change	-13.51%			
Edge				
May 1, 2020 - May 31, 2020	1,010			
Mar 31, 2020 - Apr 30, 2020	1,100			
% Change	-8.18%			
Opera				
May 1, 2020 - May 31, 2020	430			
Mar 31, 2020 - Apr 30, 2020	291			
% Change	47.77%			
UC Browser				
May 1, 2020 - May 31, 2020	214			
Mar 31, 2020 - Apr 30, 2020	219			
% Change	-2.28%			
Internet Explorer				
May 1, 2020 - May 31, 2020	208			
Mar 31, 2020 - Apr 30, 2020	196			
% Change	6.12%			
Samsung Internet				
May 1, 2020 - May 31, 2020	149			
Mar 31, 2020 - Apr 30, 2020	128			
% Change	16.41%			
Android Webview				
May 1, 2020 - May 31, 2020	78			
Mar 31, 2020 - Apr 30, 2020	35			
% Change	122.86%			

(Including Tablet)	Sessions	Pageviews	May 1, 2020 - May 31, 20 20	525	00:01:31	Opera Mini	
No			Mar 31, 2020 - Apr 30, 2	445	00:01:47	May 1, 2020 - May 31, 2020	58
May 1, 2020 - Ma y 31, 2020	12,938	23,114	020 % Change	445 17.98%	00:01:47 -14.54%	Mar 31, 2020 - Apr 30, 2020	23
Mar 31, 2020 - A pr 30, 2020	13,758	25,745	China			% Change	152.17%
% Change	-5.96%	-10.22%	May 1, 2020 - May 31, 20 20	480	00:01:26		
Yes			Mar 31, 2020 - Apr 30, 2	492	00:02:15	% New Visits	
May 1, 2020 - Ma y 31, 2020	3,119	4,698	020 % Change	-2.44%	-36.12%	May 1, 2020 - May 31, 2020 76.84%	
Mar 31, 2020 - A pr 30, 2020	3,004	4,766	Canada	2.1170	33.12.5	Avg for View: 76.84% (0.00%) Mar 31, 2020 - Apr 30, 2020	
% Change	3.83%	-1.43%	May 1, 2020 - May 31, 20 20	337	00:01:28	76.72% Avg for View: 76.72% (0.00%)	
			Mar 31, 2020 - Apr 30, 2 020	642	00:01:26		
			% Change	-47.51%	3.32%	Unique Visitors	
			Australia			May 1, 2020 - May 31, 2020 12,968	
			May 1, 2020 - May 31, 20 20	298	00:01:29	% of Total: 100.00% (12,968)	~~~~
			Mar 31, 2020 - Apr 30, 2 020	293	00:01:17	Mar 31, 2020 - Apr 30, 2020 13,261 % of Total: 100.00% (13,261)	~~~~
			% Change	1.71%	14.56%		
			Japan			Pageviews	
			May 1, 2020 - May 31, 20 20	256	00:01:54	May 1, 2020 - May 31, 2020	
			Mar 31, 2020 - Apr 30, 2 020	217	00:00:36	27,812 % of Total: 100.00% (27,812)	····
			% Change	17.97%	216.85%	Mar 31, 2020 - Apr 30, 2020 30,511	
						% of Total: 100.00% (30,511)	~~~~
						Pages / Visit	
						May 1, 2020 - May 31, 2020	
						1.73 Avg for View: 1.73 (0.00%)	
						Mar 31, 2020 - Apr 30, 2020	
						1.82 Avg for View: 1.82 (0.00%)	~~~~
						Avg. Time on Page	
						May 1, 2020 - May 31, 2020 00:02:05 Avg for View: 00:02:05 (0.00%)	mm

Mar 31, 2020 - Apr 30, 2020 **00:02:02**Avg for View: 00:02:02 (0.00%)